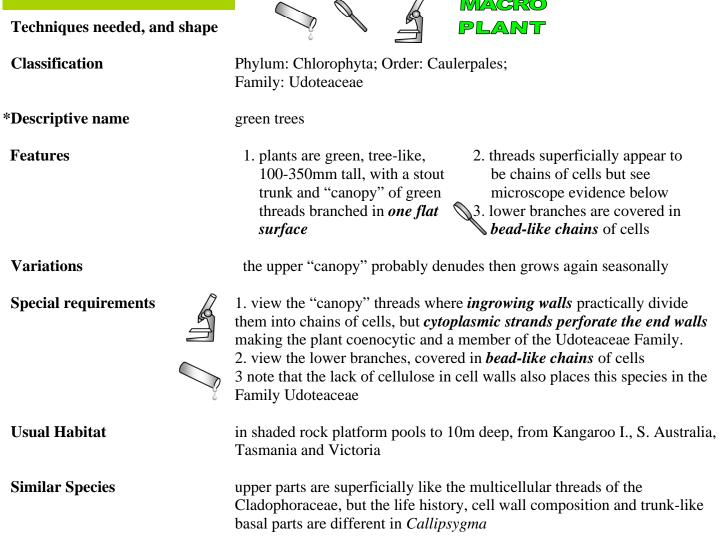
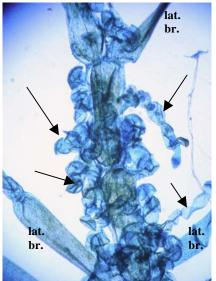
Callipsygma	wilsonis
J. Agardh	



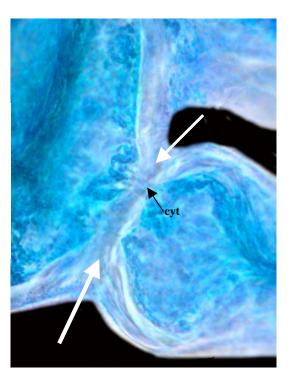
Description in the Benthic Flora Part I, pages 247, 249, 250

Details of Anatomy



Detail of the ingrowing cell wall (white arrows) near the fork of a filament, showing the thread of cytoplasm (cvt) that makes the whole plant a single cell (coenocytic)

1466



50.640

A "canopy" thread, stained with aniline blue, showing the normal thread-like branching in one flat surface (lat. br.) and unusual chains of cells (arrowed) at the base 1466

* Descriptive names are inventions to aid identification, and are not commonly used Prepared June 2005

Callipsygma wilsonis J. Agardh A58619 from Nora Creina, S. Australia



* Descriptive names are inventions to aid identification, and are not commonly used Prepared June 2005